












BLADES

MODEL / FEATURES	
	<p>EY 9 PW 17 A</p> <ul style="list-style-type: none"> ■ 165 mm diameter Carbide-tipped blade for wood ■ 48 tooth count for EY 3551
	<p>EY 9 PW 13 C</p> <ul style="list-style-type: none"> ■ 135 mm diameter Carbide-tipped blade for wood ■ 24 tooth count for EY 3503, EY 45A2 and EY 4542
	<p>EY 9 PW 13 D</p> <ul style="list-style-type: none"> ■ 135 mm diameter Carbide-tipped blade for wood ■ 48 tooth count for EY 3503, EY 45A2 and EY 4542
	<p>EY 9 PP 13 B</p> <ul style="list-style-type: none"> ■ 135 mm diameter Plastic saw blade ■ 52 tooth count for EY 45A2 and EY 4542
	<p>EY 9 PM 17 B</p> <ul style="list-style-type: none"> ■ 165 mm diameter Metal saw blade ■ 56 tooth count for EY 3552
	<p>EY 9 PM 17 A</p> <ul style="list-style-type: none"> ■ 165 mm diameter Metal saw blade ■ 40 tooth count for EY 3552
	<p>EY 9 PM 13 E</p> <ul style="list-style-type: none"> ■ 135 mm diameter Metal saw blade ■ 30 tooth count for EY 3503, EY 45A2 and EY 4542
	<p>EY 9 PM 13 F</p> <ul style="list-style-type: none"> ■ 135 mm diameter Metal saw blade ■ 50 tooth count for EY 3503, EY 45A2 and EY 4542
	<p>EY 9 PM 11 D</p> <ul style="list-style-type: none"> ■ 110 mm diameter Metal saw blade ■ 40 tooth count for EY 3501
	<p>EY 9 PM 11 C</p> <ul style="list-style-type: none"> ■ 110 mm diameter Metal saw blade ■ 24 tooth count for EY 3501
	<p>EY 9 PG 11 A</p> <ul style="list-style-type: none"> ■ 110 mm diameter Diamond wheel ■ Cutting glass and tiles for EY 3550